


CO-LOCATION SERVER RACK

800W 4 DOOR COLO CABINET

PRODUCT OVERVIEW



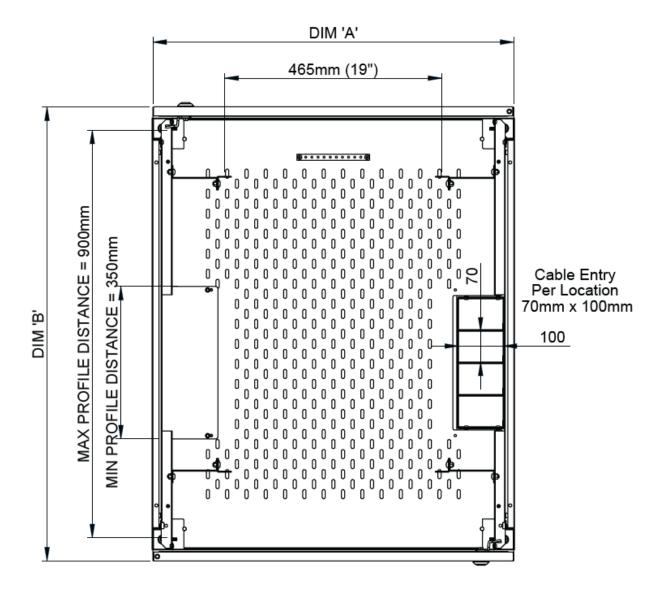


Features & Benefits

- 42U or 47U Height
- 2 Pairs of fully adjustable 19" mounting profiles in each compartment
- Front & rear mesh doors 80% open area
- Each compartment to have its own key number or combination lock
- Door panels are fully removable
- Doors can be hinged left or right
- Side panels removable, with internal latching
- Cabinets are supplied fully assembled
- All panels & doors fully earthed
- 70mm x 100mm cable access hole per Co-Location

- Optional cable trunking can be mounted either side
- Vented centre partition shelf between compartments
- 10 Way x 80A earth bar fitted in every compartment
- Cabinet powder coated black as standard, other colours available on request
- Conforms to the following standards:
 - IEC 297-2
 - DIN 41494-7
 - DIN 41491-1
 - BS 5850/3192

Specifications



DIM 'A'	DIM 'B'	Compartment Size	Height
800mm	600mm	4 x 10U	1985 (42U)
800mm	600mm	4 x 11U	2207 (47U)
800mm	800mm	4 x 10U	1985 (42U)
800mm	800mm	4 x 11U	2207 (47U)
800mm	1000mm	4 x 10U	1985 (42U)
800mm	1000mm	4 x 11U	2207 (47U)
800mm	1200mm	4 x 10U	1985 (42U)
800mm	1200mm	4 x 11U	2207 (47U)




Accessories

Modem shelves *available in 4 options*



Plinth



19" Power Distribution Unit



Horizontally mounted PDU 19"4 way 19"6 way

19"6 way shown only

Blanking panels *available in 4 options*



Earthing kit



Cage nut kit





Castors

Medium Duty 300kg Heavy Duty 600kg



Adjustable foot



